2021 NAKE

SLINGSHOT | 🕸

2021 SPACE MOB

The SPACE MOB boots are back for another epic year of blazing the path around cable park shores worldwide. It's the chosen boot for every serious cable rider who considers themselves to be "in the know", and even a few of those who aren't "in the know" managed to get their feet into a pair. How could you not when they come equipped with our signature Gummy Strap closure system, a removable tongue insert for customizing stiffness, the comfiest walkable liners in the biz, and more. We could go on for days about the technical features, but the true beauty of these pro level park boots is realized the moment you slide your feet down into a pair! There's a reason you see SLING supporters rocking their liners for hours on the dock before and after their sessions...





SPACE MOB

MEN'S SIZES: 6-13 | SKU 121442

WHY YOU'LL LOVE THE SPACE MOB

The best park boot in the game, designed and ridden by the most progressive park riders in the world.

Package includes: Space Mob Boots, M6 Mounting Hardware, Removable Liners, Removable Tongue, Secondary Colorway Gummy Straps

TECH CHART

SPACE MOB TECH

us	EUR	UK	СМ
6	38	5.5	24.5
7	39	6.5	25
8	41	7.5	26
9	43	8.5	26.5
10	44	9.5	27
11	45	10.5	28
12	46	11.5	28.5
13	47	12.5	29

SPACE MOB FEATURES

- **1. Laceable Liners:** We've gone full blown "hesh mode" using a high strength traditional shoe style lace closure system to secure the liners to riders feet. Since riders tend to spend the majority of their days rocking the inner liner, we wanted a foolproof closure that doesn't get in the way or complicate things.
- **2. Tri-Zone Closure:** Upper, middle, and lower zones can be customized using our signature Gummy Straps to deliver the EXACT fit riders are looking for. Some like them tight at the bottom, others like them tight at the top, then there are those who ride them all FULLY CRANKED. The choice is yours...
- **3. Removable Liners:** No shoes no service? We've got you covered with the Space Mob removable / walkable liners. Great for those who are frequently in and out of the straps and having to travel long distances by foot, the triple density soles help protect your feet from the elements and make entry / exit into the boots even faster.
- **4. Removable Tongue:** Removable tongues come installed in the Space Mob boots and provide additional support and stiffness for the rider seeking additional stability from their boots. When removed from the shell (velcro connection) the boot becomes more free and flexible the preferred fit for most of the Space Mob crew.
- **5. Forged Aluminum Track:** Heavy boots are a thing of the past. Slingshot's forged aluminum track is stronger and lighter than our tracks in previous years. This means a lighter overall setup weight. Lighter & stronger? You really can't beat that.
- 6. Interchangeable Gummy Straps (secondary colorway included:

Finally, a simple and effective solution to a problem that has afflicted wakeboarding boots since the very beginning. Slingshot's "Gummy Straps" are a revolutionary closure system that utilizes super strong, high-tension Thermoplastic Polyurethane (TPU) to cinch your boots tight. No more loosening over time, no more hook and loop, no more cumbersome closure systems: Gummy Straps stretch when you fasten them, then squeeze your boots tight as you ride. Gummy Straps are easily interchangeable and each boot comes with two sets of colors so you can customize your style.

- **7. Direct Connect Soles:** Base plates are a thing of the past. Slingshot's Direct-Connect Soles reduce the footprint of the boot and allows the board to flex more efficiently underfoot. With a direct connection to the deck, the reaction time of the board is immediate when you engage on your toes or heels to set an edge. This increases rider feel and control and improves the overall connection to your board.
- **8. Integrated J-Bars:** Located in the heels of each Slingshot boot liner, these built in J bars "embrace" the achilles with love and affection, increasing comfort and helping to lock the heel into position for the most secure fit
- **9. Ultralight K9 Mounting System:** Slingshot's K9 Mounting System provides a solid connection to your board, eliminates heel/toe lift and provides fully customizable mounting options so you can set your stance exactly the way you want it.



2021 RAD

The RAD boot is our most proven wake boot to date, and while some might say "if it ain't broke, don't fix it," we couldn't resist putting the cherry on top of this already flawless design. For 2021 we've upgraded the closure system to include a lower zone Gummy Strap, complementing the existing laced lower zone with our integrated H.H.D. (Heel Hold Down system). For those riders looking for the most secure fit possible for all disciplines of wakeboarding, the all new RAD boot is ready to deliver.





RAD

MEN'S SIZES: 4-13 | SKU 121445

WHY YOU'LL LOVE THE RAD

With a decade of R&D, the RAD boot is everything you need and nothing you don't. Built for cable and boat riders alike.

Package includes: RAD Boots, M6 Mounting Hardware, Secondary Colorway Gummy Straps

TECH CHART

RAD TECH

1	us	EUR	UK	СМ
	4	35.5	3.5	23
	5	37	4.5	24
	6	38	5.5	24.5
	7	39	6.5	25
	8	41	7.5	26
	9	43	8.5	26.5
	10	44	9.5	27
	11	45	10.5	28
	12	46	11.5	28.5
	13	47	12.5	29



NEW

RAD FEATURES

- **1. Dual Zone Closure System:** The laced lower zone combines with our Signature HHD system and is polished off with a NEW lower zone Gummy Strap, while the 2nd Gummy Strap on top allows riders to customize the fit around the ankle. All shapes and sizes are welcome, just please, remember to clip those toe nails from time to time!
- **2. HHD System / Heel Hold Down System:** Slingshot's H.H.D. (Heel Hold Down System) integrates with the lower lacing zone, engulfing the heel with support from all angles as the lower zone is pulled tight, increasing comfort and providing a more secure fit.

3. Interchangeable Gummy Straps (secondary color way included):

Finally, a simple and effective solution to a problem that has afflicted wakeboarding boots since the very beginning. Slingshot's "Gummy Straps" are a revolutionary closure system that utilizes super strong, high-tension Thermoplastic Polyurethane (TPU) to cinch your boots tight. No more loosening over time, no more hook and loop, no more cumbersome closure systems: Gummy Straps stretch when you fasten them, then squeeze your boots tight as you ride. Gummy Straps are easily interchangeable and each boot comes with two sets of colors so you can customize your style.

- **4. Forged Aluminum Track:** Heavy boots are a thing of the past. Slingshot's forged aluminum track is stronger and lighter than our tracks in previous years. This means a lighter overall setup weight. Lighter & stronger? You really can't beat that.
- **5. Direct-Connect Soles:** Base plates are a thing of the past. Slingshot's Direct-Connect Soles reduce the footprint of the boot and allows the board to flex more efficiently underfoot. With a direct connection to the deck, the reaction time of the board is immediate when you engage on your toes or heels to set an edge. This increases rider feel and control and improves the overall connection to your board.
- **6. Ultralight K9 Mounting System:** Slingshot's K9 Mounting System provides a solid connection to your board, eliminates heel/toe lift and provides fully customizable mounting options so you can set your stance exactly the way you want it.

2021 KTV

The KTV is the simplest high-performance boot in the Slingshot lineup. No liners to lose and no laces to fiddle with ... just a simple boot that rises to the occasion in all riding conditions and locations. You'll be in and out of the board in a flash thanks to the Gummy Strap closure system, which is simple, effective and reliable. As an added bonus, Gummy Straps can be swapped out for different color combinations (secondary colorway included) to add a personal "flare" to your setup. The KTV's direct connect soles deliver all the right feels on top of the board, giving you the confidence you need to take your steeze to the next level!





KTV

MEN'S SIZES: 6-13 | SKU 121443

WHY YOU'LL LOVE THE KTV

The KTV is ideal for the "keep it simple" folks who want the best performance with the least amount of hassle.

Package includes: KTV Boots, M6 Mounting Hardware, Secondary Colorway Gummy Straps

TECH CHART

KTV TECH

us	EUR	UK	СМ
6	38	5.5	24.5
7	39	6.5	25
8	41	7.5	26
9	43	8.5	26.5
10	44	9.5	27
11	45	10.5	28
12	46	11.5	28.5
13	47	12.5	29

KTV FEATURE

1. Tri-Zone Closure: Upper, middle, and lower zones can be customized using our signature Gummy Straps to deliver the EXACT fit riders are looking for. Some like them tight at the bottom, others like them tight at the top, then there are those who ride them all FULLY CRANKED. The choice is yours...

2. Interchangeable Gummy Straps (secondary colorway included)

Finally, a simple and effective solution to a problem that has afflicted wakeboarding boots since the very beginning. Slingshot's Gummy Straps are a revolutionary closure system that utilizes super strong, high-tension Thermoplastic Polyurethane (TPU) to cinch your boots tight. No more loosening over time, no more hook and loop, no more cumbersome closure systems: Gummy Straps stretch when you fasten them, then squeeze your boots tight as you ride. Gummy Straps are easily interchangeable and each boot comes with two sets of colors so you can customize your style.

3. Direct Connect Soles

Base plates are a thing of the past. Slingshot's Direct-Connect Soles reduce the footprint of the boot and allows the board to flex more efficiently underfoot. With a direct connection to the deck, the reaction time of the board is immediate when you engage on your toes or heels to set an edge. This increases rider feel and control and improves the overall connection to your board.

4. Integrated J-Bars

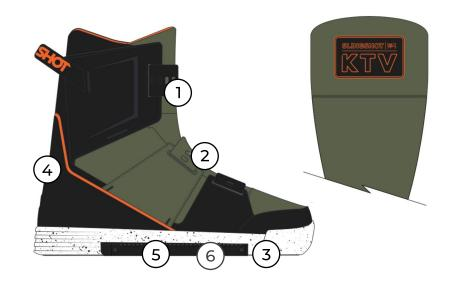
Located in the heels of each Slingshot boot liner, these built in J bars "embrace" the achilles with love and affection, increasing comfort and helping to lock the heel into position for the most secure fit.

5. Ultralight K9 Mounting System

Slingshot's K9 Mounting System provides a solid connection to your board, eliminates heel/toe lift and provides fully customizable mounting options so you can set your stance exactly the way you want it.

6. Forged Aluminum Track

Heavy boots are a thing of the past. Slingshot's forged aluminum track is stronger and lighter than our tracks in previous years. This means a lighter overall setup weight. Lighter & stronger? You really can't beat that.



NEW

2021 JEWEL

Cut from the same cloth as our RAD boot for men, the JEWEL boot comes with years of experience. We've been honing in the perfect fit and performance season after season and ALL NEW for 2021 we've upgraded the closure system to include a 2nd Gummy Strap to further secure the lower zone, combining with a lace and our H.H.D. (Heel Hold Down System) for the most comfortable and secure fit possible. A comfortable and consistent fit is the key to every great session, and with the JEWEL boot you can free your mind and get lost in the session with 100 % confidence.





JEWEL

WOMEN'S SIZES: 6-10 | SKU 121444

WHY YOU'LL LOVE THE JEWEL

The Jewel is a low profile, high performance, no BS boot for the girl who's #1 concern is comfort and performance. It's everything you need and nothing you don't.

Package includes: Jewel Boots, M6 Mounting Hardware, Secondary Colorway Gummy Straps

TECH CHART

JEWEL TECH

US	EUR	UK	СМ
6	36	3.5	23.5
7	37.5	4.5	24
8	38.5	5.5	25
9	40	6.5	25.5
10	42	7.5	26

NEW

JEWEL FEATURES

- **1. Dual Zone Closure System:** The laced lower zone combines with our Signature HHD system and is polished off with a NEW lower zone Gummy Strap, while the 2nd Gummy Strap on top allows riders to customize the fit around the ankle. All shapes and sizes are welcome.
- **2. HHD System / Heel Hold Down System:** Slingshot's HHD (Heel Hold Down System) integrates with the lower lacing zone, engulfing the heel with support from all angles as the lower zone is pulled tight, increasing comfort and providing a more secure fit.

3. Interchangeable Gummy Straps (secondary colorway included):

Finally, a simple and effective solution to a problem that has afflicted wakeboarding boots since the very beginning. Slingshot's "Gummy Straps" are a revolutionary closure system that utilizes super strong, high-tension Thermoplastic Polyurethane (TPU) to cinch your boots tight. No more loosening over time, no more hook and loop, no more cumbersome closure systems: Gummy Straps stretch when you fasten them, then squeeze your boots tight as you ride. Gummy Straps are easily interchangeable and each boot comes with two sets of colors so you can customize your style.

- **4. Forged Aluminum Track:** Heavy boots are a thing of the past. Slingshot's forged aluminum track is stronger and lighter than our tracks in previous years. This means a lighter overall setup weight. Lighter & stronger? You really can't beat that.
- **5. Direct-Connect Soles:** Base plates are a thing of the past. Slingshot's Direct-Connect Soles reduce the footprint of the boot and allows the board to flex more efficiently underfoot. With a direct connection to the deck, the reaction time of the board is immediate when you engage on your toes or heels to set an edge. This increases rider feel and control and improves the overall connection to your board.
- **6. Ultralight K9 Mounting System:** Slingshot's K9 Mounting System provides a solid connection to your board, eliminates heel/toe lift and provides fully customizable mounting options so you can set your stance exactly the way you want it.



2021 OPTION

The Option boot is the perfect blend of high-end design influence and entry-level functionality and value. It's a boot that can be shared amongst several riders thanks to the open toe design, while the Gummy Strap closure provides the comfort, performance and support of a full-function closed toe boot. The Option's Tri-Zone Closure allows for a customizable fit between different riders and allows for comfortable use across a larger range of shoe sizes.





OPTION

WOMEN'S AND MEN'S SIZES: S/M // M/L // L/XL | SKU 121446

WHY YOU'LL LOVE THE OPTION

The Option is the highest-performance open-toe boot on the market - a great entry into your full-blown wake addiction!

Package includes: Option boots, M6 Mounting Hardware, Secondary Colorway Gummy Straps

TECH CHART

OPTION TECH (WOMEN'S)

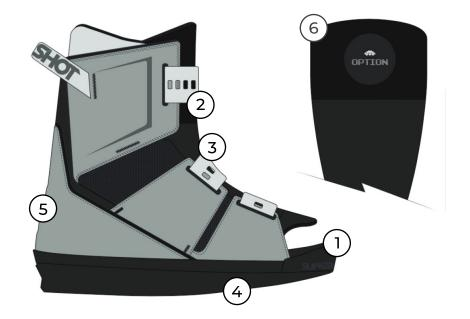
	US	EUR	UK	СМ
S-M	6-9	36-40	3.5-6.5	22-26
M-L	10-12	41.5-44	7.5-9.5	26-27
L-XL	13+	45+	10.5+	28+

OPTION TECH (MEN'S)

	US	EUR	UK	СМ
S-M	4-7	35.5-39	3.5-6.5	22-26
M-L	8-10	41-44	7.5-9.5	26-27
L-XL	11+	45+	10.5+	28+

OPTION FEATURES

- **1. Classic Open Toe Design:** Open toe boots are great when looking to share gear between riders. Some feet are bigger, others are smaller, and the open toe is accommodating for all...
- **2, Tri-Zone Closure:** Upper, middle, and lower zones can be customized using our signature Gummy Straps to deliver the EXACT fit riders are looking for. Some like them tight at the bottom, others like them tight at the top, then there are those who ride them all FULLY CRANKED. The Choice is yours...
- **3. Interchangeable Gummy Straps (secondary colorway included):** Finally, a simple and effective solution to a problem that has afflicted wakeboarding boots since the very beginning. Slingshot's "Gummy Straps" are a revolutionary closure system that utilizes super strong, high-tension Thermoplastic Polyurethane (TPU) to cinch your boots tight. No more loosening over time, no more hook and loop, no more cumbersome closure systems: Gummy Straps stretch when you fasten them, then squeeze your boots tight as you ride. Gummy Straps are easily interchangeable and each boot comes with two sets of colors so you can customize your style.
- **4. Bottomless Base System:** The Bottomless Base System places the toes and heels if the internal liners DIRECTLY onto the surface of the board, giving riders the most "connected" feel to the board as well as the most immediate reaction of the board when initiating toe and heel pressure.
- **5. Integrated J-Bars:** Located in the heels of each Slingshot boot liner, these built in J bars "embrace" the achilles with love and affection, increasing comfort and helping to lock the heel into position for the most secure fit.
- **6. 3D Molded Tongue:** The 3D Molded Tongue is all about comfort and fit, meaning it fits the contours of your ankles the first time, eliminating the need to "break them in".



2021 GROM

Designed as a smaller version of our Option boot, the GROM comes with a simple Tri -Zone hook and loop closure system to allow for a custom fit and to make strapping in quick and easy. The bottomless baseplate gives young rippers more connectivity to the board, and the 3D molded inner liners ensure the most comfortable fit imaginable for the kids out there who are fully committed! Through the use of our toughest and most durable materials, we are confident when we say the only reason to replace these boots will be from a rapid increase in shoe size!





GROM

YOUTH SIZES: 1-3 | SKU 121447001

WHY YOU'LL LOVE THE GROM

No more loosey-goosey boots you have to wait three seasons to grow into ... The Grom is a shrunk-down version of our proven "Option" boot, and thanks to its open toe design, feet have room to grow for at least a season or two before it's time for something bigger.

Package includes: Grom Boots, M6 Mounting Hardware

TECH CHART

GROM TECH (KID'S)

US	EUR	UK	СМ
1-3	33-35.5	13-2	19-2

GROM FEATURES

- **1. Classic Open Toe Design:** Open toe boots are a great option when looking to share gear between various riders. Some feet are bigger, others are smaller, and the open toe is more accommodating for all.
- **2. Tri-Zone Closure:** Upper, middle, and lower zones can be customized using our straps to deliver the EXACT fit riders are looking for. Some like them tight at the bottom, others like them tight at the top, then there are those who ride them all FULLY CRANKED. The choice is yours.
- **3. Bottomless Base System:** The Bottomless Base System places the toes and heels if the internal liners DIRECTLY onto the surface of the board, giving riders the most "connected" feel to the board as well as the most immediate reaction of the board when initiating toe and heel pressure.
- **4. Integrated J-Bars:** Located in the heels of each Slingshot boot liner, these built in J bars "embrace" the achilles with love and affection, increasing comfort and helping to lock the heel into position for the most secure fit.
- **5. 3D Molded Tongue:** The 3D Molded Tongue is all about comfort and fit, meaning it fits the contours of your ankles the first time, eliminating the need to "break them in".



NEW

2021 BEARDEN 🥒

The 152 BEARDEN is a lot like the 152 Terrain, but with magic grass riding dust sprinkled throughout its vertically laminated wood core. This core upgrade gives riders the courage they need to ollie bs 270 into a butterslide across the grass, and likely flip or 450 back into the lake. Fun fact: Crosse Bearden was the first Slingshot athlete to shoot on our Super Grom board back in 2012, and now 8 years later he's proven to be one of the most humble and talented wakeboarders in the world. Hence...the birth of the BEARDEN board in 2021!

Art By: Wesley Mark Jacobsen





TECH CHART

BEARDEN 🏄

CONTINUOUS ROCKER | SKU 121289152

152cm

WHY YOU'LL LOVE THE BEARDEN

The Bearden is based off our legacy Terrain model which is tried and true. Minimal features on the outside let the insides of this board speak volumes with its magical flex and rebound characteristics.

Package includes: Bearden Board

BEARDEN

LENGTH (CM)	WIDTH (CM)	ROCKER (IN)
152	45	2.8"

NEW

BEARDEN FEATURES

- **1. Soft Flex Pattern:** The soft flex pattern makes it easy for riders to feel the excitement of flex without putting a ton of effort into their presses. Simply put, you can nosepress and tailpress like a king, and take advantage of a fun new feeling in the park this flex is most suitable for riders who focus heavily on rails.
- **2. Wide Profile:** The wide profile makes it easier to stay locked onto rails all the way to the finish, and also provides more surface area to keep you on top of the water with less speed / effort. Great for those looking to add a little extra distance to their 50-50's!
- **3. Singleshot Fusion Sidewalls:** We've transferred the same technology found in high durometer urethane skateboard wheels into the rail of all our boards. Our innovative manufacturing process literally infuses the rail into the board cores in one single shot, producing unrivaled dampening and durability.
- **4. Ballistic Base:** With .7mm's of bulletproof protection between your board and the surfaces you're sliding across, our park base has been hammered on by the most abusive park riders for years Earning the ultimate seal of approval and certified "Ballistic".
- **5. Atomic Wood Core:** Vertically laminated wood core construction is what gives Slingshot boards their famous flavor and flex.
- **6. Carbon Bedrock Inserts:** Light, flexible and super strong, our inserts are reinforced with carbon fiber before being inlaid into the board. Reduces overall board weight, increases pull strength and allows for a more consistent flex under foot.
- **7. Continuous Rocker Profile:** Faster board speed on the water, ride for longer with less arm fatigue, exciting, fast and fun feel.



2021 WINDSOR 🥒

We've sent this board around the world with James Windsor, who has more hours on the water than any other member of the Slingshot family. He continues to use and abuse and we continue to improve, making the Windsor pro model one of the most tried and true boards in our lineup! The Windsor has channels through the tips help riders lock in for air tricks and big edges into kickers, and the Flex Tips complement the medium-soft flex pattern for the ultimate playfulness on rails.

Art By: Wesley Mark Jacobsen





WINDSOR 📣

HYBRID ROCKER | SKU 121260

141cm // 145cm // 149cm

WHY YOU'LL LOVE THE WINDSOR

It's the ultimate board for riding every aspect of every park worldwide, approved by one of the most influential cable riders to date.

Package includes: Windsor Board, 4-.75" X 6" (1.9 X 15.2 CM) Wake Fins

WINDSOR

LENGTH (CM)	WIDTH (CM)	ROCKER (IN)
141	44.2	2.8"
145	44.5	2.8"
149	45.4	2.9"

TECH CHART

WINDSOR FEATURES

- **1. Flex Tips:** With softer lines and transitions than Slingshot's standard Slingshot flex tip, this smooth taper to thinner tips disperses the flex more throughout the entire board; 60 % flex in the tips, 40 % flex through the belly.
- **2. Singleshot Fusion Sidewalls:** We've transferred the same technology found in high durometer urethane skateboard wheels into the rail of all our boards. Our innovative manufacturing process literally infuses the rail into the board cores in one single shot, producing unrivaled dampening and durability.
- **3. Ballistic Base:** With .7mm's of bulletproof protection between your board and the surfaces you're sliding across, our park base has been hammered on by the most abusive park riders for years Earning the ultimate seal of approval and certified "Ballistic".
- **4. Atomic Wood Core:** Vertically laminated wood core construction is what gives Slingshot boards their famous flavor and flex.
- **5. Carbon Bedrock Inserts:** Light, flexible and super strong, our inserts are reinforced with carbon fiber before being inlaid into the board. Reduces overall board weight, increases pull strength and allows for a more consistent flex under foot.

6. Hybrid Rocker Profile

Delivers the best of both worlds - a happy medium with a little more pop than continuous but still nice and fast on the water.

7. Edge Enhancers: Bolt on fins give riders the bite they need for holding an edge up the wake and added stability on landings down the endless liquid tabletops. Just don't get caught trying to nosepress these bad boys through the park.

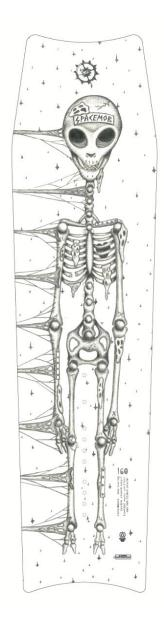


NEW

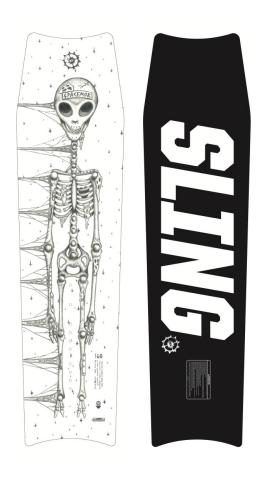
2021 SPACE TOMB

The ALL NEW Slingshot SPACE TOMB is our 2nd generation, directional park board designed in partnership with the most radical park crew in the game, the Space Mob. This "symmetrical directional" shape features a swallow tail and scooped nose to help grab a hold of those features and give them a good hard squeeze! Endless stance options from tip to tail will have you exploring the space of this board for a variety of different feels from traditional to knee knockin', delivering a variety of new and exciting "feels" on the water. Get rad with fakie approaches and fakie landings, grab it wherever you want, let your hair AND your guard down and fall back in love with sliding across the water!

Art By: Wesley Mark Jacobsen







TECH CHART

2021 SPACE TOMB 🄌

CONTINUOUS ROCKER | SKU 121290160

160cm

WHY YOU'LL LOVE THE SPACE TOMB

The Space Tomb is a bold NEW directional design with flex and inserts in all the right places, for riders searching for a radical new look and feel.

Package includes: Space Tomb Board

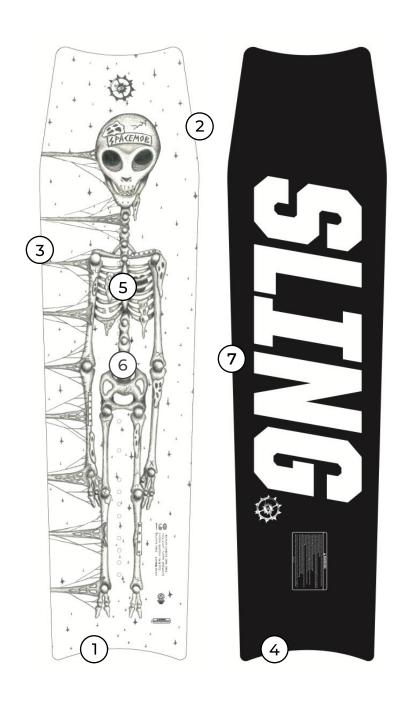
SPACE TOMB

LENGTH (CM)	WIDTH (CM)	ROCKER (IN
160	16.50 / 13.75	3.4" / 1.7'

NEW

SPACE TOMB FEATURES

- **1. Swallow Tail:** Radical throwback design featured exclusively on the Space Tomb 160 board. This tail locks into round rails like a BOSS and throws a monster wake for double sessions.
- **2. Directional Shape:** The wide nose and narrow tail of the Space Mob creates a pivot point in the front ¼ of the board that results in a "rock and roll" style transition from edge to edge Surf it from edge to edge and watch out for those fakie landings!
- **3. Singleshot Fusion Sidewalls:** We've transferred the same technology found in high durometer urethane skateboard wheels into the rail of all our boards. Our innovative manufacturing process literally infuses the rail into the board cores in one single shot, producing unrivaled dampening and durability.
- **4. Ballistic Base:** With .7mm's of bulletproof protection between your board and the surfaces you're sliding across, our park base has been hammered on by the most abusive park riders for years Earning the ultimate seal of approval and certified "Ballistic".
- **5. Atomic Wood Core:** Vertically laminated wood core construction is what gives Slingshot boards their famous flavor and flex.
- **6. Carbon Bedrock Inserts:** Light, flexible and super strong, our inserts are reinforced with carbon fiber before being inlaid into the board. Reduces overall board weight, increases pull strength and allows for a more consistent flex under foot.
- **7. Continuous Rocker Profile:** Faster board speed on the water, ride for longer with less arm drag, exciting, fast and fun feel.



2021 TERRAIN 🌽

The Terrain is your ticket to going from "joe" to "pro" when it comes to riding features in the park. The design is as simple as it gets, focused heavily on riding rails. The soft flex pattern is a magical experience on obstacles when it comes to getting over that hump and locking into bigger presses, and the wide profile is perfect for when it comes to locking in to 50-50's. The Terrain is the baseline for every board in our cable fleet - and a proven favorite amongst our pro team!

Art By: Yoerg Koziol







TECH CHART

TERRAIN 🌽

CONTINUOUS ROCKER | SKU 121265

140cm // 144cm // 148cm // 152cm

WHY YOU'LL LOVE THE TERRAIN

The Terrain is the classic rail riding board without any BS, bells or whistles. Built for rail riding gurus who love that buttery, soft flex under their feet!

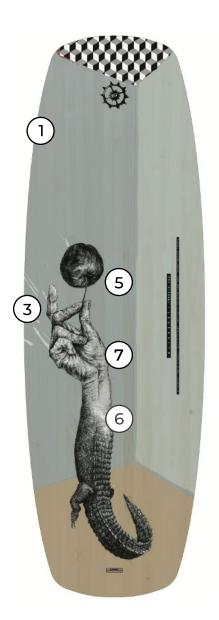
Package includes: Terrain Board

TERRAIN

LENGTH (CM)	WIDTH (CM)	ROCKER (IN)
140	43.7	2.7"
144	44.9	2.9"
148	45.4	2.5"
152	45	2.8"

TERRAIN FEATURES

- **1. Soft Flex Pattern:** The soft flex pattern makes it easy for riders to feel the excitement of flex without putting a ton of effort into their presses. Simply put, you can nosepress and tailpress like a king, and take advantage of a fun new feeling in the park this flex is most suitable for riders who focus heavily on rails.
- **2. Wide Profile:** The wide profile makes it easier to stay locked onto rails all the way to the finish, and also provides more surface area to keep you on top of the water with less speed / effort. Great for those looking to add a little extra distance to their 50-50's!
- **3. Singleshot Fusion Sidewalls:** We've transferred the same technology found in high durometer urethane skateboard wheels into the rail of all our boards. Our innovative manufacturing process literally infuses the rail into the board cores in one single shot, producing unrivaled dampening and durability.
- **4. Ballistic Base:** With .7mm's of bulletproof protection between your board and the surfaces you're sliding across, our park base has been hammered on by the most abusive park riders for years Earning the ultimate seal of approval and certified "Ballistic".
- **5. Atomic Wood Core:** Vertically laminated wood core construction is what gives Slingshot boards their famous flavor and flex.
- **6. Carbon Bedrock Inserts:** Light, flexible and super strong, our inserts are reinforced with carbon fiber before being inlaid into the board. Reduces overall board weight, increases pull strength and allows for a more consistent flex under foot.
- **7. Continuous Rocker Profile:** Faster board speed on the water, ride for longer with less arm fatigue, exciting, fast and fun feel.

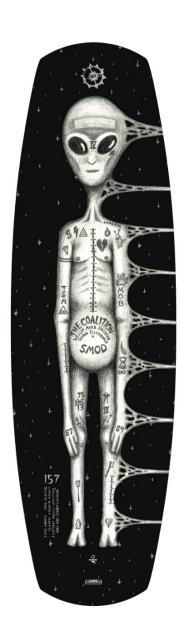




2021 COALITION

We've spent years refining this deck to meet the needs (and desires) of the most progressive park riders around the world, including our personal favorites, the Space Mob! In 2021 all sizes come equipped with the additional 5th insert setting for riders who like to keep their stances a bit tighter. Chined rails increase this boards' durability and allow it to slide rougher surfaces without damaging its rails, and the medium-soft flex delivers the perfect combo of press-ability and rebound. "It's the hottest butter knife in the kitchen," according to the experts, so if you're looking to cut some butter...well...you've come to the right place!

Art By: Wesley Mark Jacobsen









TECH CHART

COALITION 4

HYBRID ROCKER | SKU 121250

141cm // 145cm // 149cm // 153cm // 157cm

WHY YOU'LL LOVE THE COALITION

This is a board for the new-school park rider who isn't scared to stand out from the crowd. It's the perfect meld of medium/soft flex for the ultimate park experience.

Package includes: Coalition Board

COALITION

LENGTH (CM)	WIDTH (CM)	ROCKER (IN)
141	44.2	2.7"
145	45.1	2.8"
149	45.7	2.8"
153	45.9	2.8"
157	45.9	2.9"

COALITION FEATURES

1. Additional 5th Insert

This additional stance option brings the boots in even closer, because they told us "it would be RAD". So grab a longer board, slam the boots to the middle, and feel the effect of the latest trend in wakeboarding.

2. Chined Rails

The toe and heel edges of the board are raised up approximately 4-5 mm creates a small buffer zone between the edges of your board and uneven rail surfaces, helping protect your edges from less than smooth obstacle surfaces.

3. Singleshot Fusion Sidewalls

We've transferred the same technology found in high durometer urethane skateboard wheels into the rail of all our boards. Our innovative manufacturing process literally infuses the rail into the board cores in one single shot, producing unrivaled dampening and durability.

4. Ballistic Base

With .7mm's of bulletproof protection between your board and the surfaces you're sliding across, our park base has been hammered on by the most abusive park riders for years - Earning the ultimate seal of approval and certified "Ballistic".

5. Atomic Wood Core

Vertically laminated wood core construction is what gives Slingshot boards their famous flavor and flex.

6. Carbon Bedrock Inserts

Light, flexible and super strong, our inserts are reinforced with carbon fiber before being inlaid into the board. Reduces overall board weight, increases pull strength and allows for a more consistent flex under foot.

7. Hybrid Rocker Profile

Delivers the best of both worlds - a happy medium with a little more pop than continuous but still nice and fast on the water.



2021 VALLEY 🥒

The Valley is the baseline rail board for the ladies as well as the counterpart to our Terrain model. The ultra "cush" flex pattern takes the speed bumps out of every obstacle and surface, delivering buttery smooth slides and presses in the park. The smooth base and blocky sidewalls make for a fast and free feeling riding experience on the water while maximizing the boards durability. If your a girl who spends all her time at the park focused on rails more than anything else, the Valley is your jam!

Art By: Kim Kirch









CONTINUOUS ROCKER | SKU 121267

136cm // 140cm // NEW 144cm

WHY YOU'LL LOVE THE VALLEY

The valley is a park exclusive and undoubtedly the easiest board to manipulate the flex on obstacles, delivering a buttery smooth feel with minimal effort.

Package includes: Valley Board

VALLEY

LENGTH (CM)		WIDTH (CM)	ROCKER (IN)
	136	42.4	2.5"
	140	43.7	2.7"
	144	44.9	2.9"

TECH CHART

VALLEY FEATURES

- **1. Soft Flex Pattern:** The soft flex pattern makes it easy for riders to feel the excitement of flex without putting a ton of effort into their presses. Simply put, you can nosepress and tailpress like a king, and take advantage of a fun new feeling in the park this flex is most suitable for riders who focus heavily on rails.
- **2. Wide Profile:** The wide profile makes it easier to stay locked onto rails all the way to the finish, and also provides more surface area to keep you on top of the water with less speed / effort. Great for those looking to add a little extra distance to their 50-50's!
- **3. Singleshot Fusion Sidewalls:** We've transferred the same technology found in high durometer urethane skateboard wheels into the rail of all our boards. Our innovative manufacturing process literally infuses the rail into the board cores in one single shot, producing unrivaled dampening and durability.
- **4. Ballistic Base:** With .7mm's of bulletproof protection between your board and the surfaces you're sliding across, our park base has been hammered on by the most abusive park riders for years Earning the ultimate seal of approval and certified "Ballistic".
- **5. Atomic Wood Core:** Vertically laminated wood core construction is what gives Slingshot boards their famous flavor and flex.
- **6. Carbon Bedrock Inserts:** Light, flexible and super strong, our inserts are reinforced with carbon fiber before being inlaid into the board. Reduces overall board weight, increases pull strength and allows for a more consistent flex under foot.
- **7. Continuous Rocker Profile:** Faster board speed on the water, ride for longer with less arm fatigue, exciting, fast and fun feel.



2021 VOLT 💋

The VOLT is the cable-exclusive sibling to the Native, offered in sizes all the way up to a 158cm. With a thin profile and flex tips, it's the king of the park for riders who are wanting more surface area and more control on rails. Fully equipped with subtle Flex Tips and an exaggerated elliptical concave, you'll be pressing harder - for longer - in the park and have a whole new appreciation for the term "feel" when it comes to obstacle riding. The VOLT'S continuous rocker makes it fast on the water as well so you can ride away from the kickers clean and with speed. We're sizing up year after year...Are you?

Art By: Carson Wiser





TECH CHART



CONTINUOUS ROCKER | SKU 121280

146cm // 152cm // 158cm

WHY YOU'LL LOVE THE VOLT

You'll love the Volt if you're looking for a high performance plus sized board suitable for all aspects of park riding.

Package includes: Volt Board

VOLT

1	LENGTH (CM)	WIDTH (CM)	ROCKER (IN)
	146	45.1	2.9"
	152	45.5	3"
	158	45.9	3"

VOLT FEATURES

- **1. Subtle Flex Tips**: With softer lines and transitions than Slingshot's standard Slingshot flex tip, this smooth taper to thinner tips disperses the flex more throughout the entire board; 60 % flex in the tips, 40% flex through the belly.
- **2. Elliptical Concave**: Imagine this like a reverse rocker running from edge to edge at the tip and tail of the board, allowing the tip and tail to wrap around round park features and "hold" for longer. Yep, your nose and tail presses on the pipe rail just got a whole lot sweeter, and when riding on the water makes for a fun and floaty transition from heel to toe.
- **3. Slingshot Fusion Sidewalls:** We've transferred the same technology found in high durometer urethane skateboard wheels into the rail of all our boards. Our innovative manufacturing process literally infuses the rail into the board cores in one single shot, producing unrivaled dampening and durability.
- **4. Ballistic Base:** With .7mm's of bulletproof protection between your board and the surfaces you're sliding across, our park base has been hammered on by the most abusive park riders for years Earning the ultimate seal of approval and certified "Ballistic".
- **5. Atomic Wood Core:** Vertically laminated wood core construction is what gives Slingshot boards their famous flavor and flex.
- **6. Carbon Bedrock Inserts:** Light, flexible and super strong, our inserts are reinforced with carbon fiber before being inlaid into the board. Reduces overall board weight, increases pull strength and allows for a more consistent flex under foot.
- **7. Continuous Rocker Profile:** Faster board speed on the water, ride for longer with less arm fatigue, exciting, fast and fun feel.



2021 SALMON 🌽

The SALMON board is a new breed of the Slingshot Nomad available exclusively in a 155cm length and built entirely for park riding. Developed in partnership with pro team rider Victor Salmon, we have removed the belly channels to create a completely smooth base for the ultimate freedom on obstacles in a plus sized length. From unstrapped kickflips to fully strapped technical mastery, we are surely going to see a lot of this board over the next 12 months, so lookout for this all new fishstick rolling through your feed! Interesting fact: This board turned out so fire the first sample mysteriously disappeared from our headquarters. Get it while it's HOT!

Art By: Carson Wiser





TECH CHART



CONTINUOUS ROCKER | SKU 121288155

155cm

WHY YOU'LL LOVE THE SALMON

The Salmon board feels a lot like a snowboard on water. It's got slightly more flex than a traditional 155 Nomad and a freedom you can feel on the water and obstacles thanks to the smooth base design.

Package includes: Salmon Board

SALMON

LENGTH (CM)	WIDTH (CM)	ROCKER (IN
155	45.2	2.8"

NEW

SALMON FEATURES

1. Slingleshot Fusion Sidewalls

We've transferred the same technology found in high durometer urethane skateboard wheels into the rail of all our boards. Our innovative manufacturing process literally infuses the rail into the board cores in one single shot, producing unrivaled dampening and durability.

2. Ballistic Base

With .7mm's of bulletproof protection between your board and the surfaces you're sliding across, our park base has been hammered on by the most abusive park riders for years - Earning the ultimate seal of approval and certified "Ballistic".

3. Atomic Wood Core

Vertically laminated wood core construction is what gives Slingshot boards their famous flavor and flex.

4. Carbon Bedrock Inserts

Light, flexible and super strong, our inserts are reinforced with carbon fiber before being inlaid into the board. Reduces overall board weight, increases pull strength and allows for a more consistent flex under foot.

5. Continuous Rocker Profile

Faster board speed on the water, ride for longer with less arm fatigue, exciting, fast and fun feel.



2021 NOMAD 🏂

The Nomad is the Godfather of the big board revolution. Built as a crossover model between boat and cable, this board is what lead us to the discovery that bigger boards bring bigger pop, smoother landings, more stability, and of course MORE STYLE on the water. With the added surface area, riders are able to plane at slower speeds, ride with less tension on the line and, in turn, spend more time riding with less fatigue on the body. The Nomad has enough stiffness in the belly to deliver excellent pop behind the boat, yet in the past few seasons has become a cable favorite as well.

Art By: Carson Wiser





TECH CHART



CONTINUOUS ROCKER | SKU 121266

145cm // 150cm // 155cm // 160cm

WHY YOU'LL LOVE THE NOMAD

If you want to increase your ride time and decrease the arm fatigue, the added surface area of the Nomad is the answer! Built for both cable and boat riders to enjoy.

Package includes: Nomad Board, 4-.75" X 6" (1.9 X 15.2 CM) Wake Fins

NOMAD

-	LENGTH (CM)	WIDTH (CM)	ROCKER (IN)
	145	44	2.7"
	150	44.6	2.7"
	155	45.2	2.8"
	160	46	2.9"

NOMAD FEATURES

1. Slingleshot Fusion Sidewalls

We've transferred the same technology found in high durometer urethane skateboard wheels into the rail of all our boards. Our innovative manufacturing process literally infuses the rail into the board cores in one single shot, producing unrivaled dampening and durability.

2. Ballistic Base

With .7mm's of bulletproof protection between your board and the surfaces you're sliding across, our park base has been hammered on by the most abusive park riders for years - Earning the ultimate seal of approval and certified "Ballistic".

3. Atomic Wood Core

Vertically laminated wood core construction is what gives Slingshot boards their famous flavor and flex.

4. Carbon Bedrock Inserts

Light, flexible and super strong, our inserts are reinforced with carbon fiber before being inlaid into the board. Reduces overall board weight, increases pull strength and allows for a more consistent flex under foot.

5. Continuous Rocker Profile

Faster board speed on the water, ride for longer with less arm drag, exciting, fast and fun feel.

6. Belly Channels

Gives an additional grip, stability and traction on the water. A tighter, more locked in feel.

7. Edge Enhancers

Bolt on fins give riders the bite they need for holding an edge up the wake and added stability on landings down the endless liquid tabletops. Just don't get caught trying to nosepress these bad boys through the park.



2021 SOLO 💥

The Solo is a boat shredding, park destroying dream machine. The Flex Tips allow for a new sort of playfulness at the park, while the added stiffness and channels in the belly allow you to hold a stronger edge and get huge pop off the wake. Designed by a rider who does it all - Mr. Dylan Miller- the Solo, as its name suggests, is the board for all riding environments.

Art By: Wesley Mark Jacobsen







TECH CHART



3 STAGE ROCKER | SKU 121245

138cm // 142cm // 146cm // 150cm

WHY YOU'LL LOVE THE SOLO

The Solo is one of the most responsive boards in our lineup, with fast edge to edge transition and a rigid belly with channeling that gives it added traction and all-terrain shredability.

Package includes: Solo Board, 4-.75" X 6" (1.9 X 15.2 CM) Wake Fins

SOLO

LENGTH (CM)		WIDTH (CM)	ROCKER (IN
	138	42.6	2.8"
	142	42.7	2.8"
	146	43	3"
	150	43.7	3"

SOLO FEATURES

- **1. Standard Flex Tips**: Slingshot's signature Flex Tips were introduced in 2017 and are available on models such as the Windsor, Solo, and Contrast. Designed to make nose and tail presses more exhilarating, Flex Tips are designed to move the flex point out from the belly of the board and more into the ... tips ... for a whole new feel on rails.
- **2. Singleshot Fusion Sidewalls**: We've transferred the same technology found in high durometer urethane skateboard wheels into the rail of all our boards. Our innovative manufacturing process literally infuses the rail into the board cores in one single shot, producing unrivaled dampening and durability.
- **3. Ballistic Base:** With .7mm's of bulletproof protection between your board and the surfaces you're sliding across, our park base has been hammered on by the most abusive park riders for years Earning the ultimate seal of approval and certified "Ballistic".
- **4. Atomic Wood Core:** Vertically laminated wood core construction is what gives Slingshot boards their famous flavor and flex.
- **5. Carbon Bedrock Inserts:** Light, flexible and super strong, our inserts are reinforced with carbon fiber before being inlaid into the board. Reduces overall board weight, increases pull strength and allows for a more consistent flex under foot.
- **6. 3-Stage Rocker Profile:** Slower board speed on the water, bigger pop off the wake. Ideal for boat riding or for locking into different sections of the flex on the cable on nose and tail presses.
- **7. Belly Channels:** Gives an additional grip, stability and traction on the water. A tighter, more locked in feel.
- **8. Edge Enhancers:** Bolt on fins give riders the bite they need for holding an edge up the wake and added stability on landings down the endless liquid tabletops. Just don't get caught trying to nosepress these bad boys through the park.



2021 CONTRAST



The Contrast was built for those who can't be fooled by butterflies and glitter. Tapered Flex Tips and a more rigid belly give the Contrast the perfect blend of cable and boat performance - it has all the pop and ollie power you need for behind boat while the Flex Tips delivered unmatched press-ability in the park. It's a fast-carving, freeride board that will cover all the bases - from first timers all the way to Carro Djupsjo status!

Art By: Micayla Gatto





CONTRAST

3 STAGE ROCKER | SKU 121255

134cm // 138cm // 142cm

WHY YOU'LL LOVE THE CONTRAST

The Contrast is a fast, easy-riding board built for all riding environments ... for the girl who can't be bothered by a couple of butterflies and a pinch of glitter.

Package includes: Contrast Board, 4-.75" X 6" (1.9 X 15.2 CM) Wake Fins

CONTRAST

1	LENGTH (CM)	WIDTH (CM)	ROCKER (IN)
	134	41.9	2.4"
	138	42.6	2.4"
	142	42.7	2.8"

TECH CHART

CONTRAST FEATURES

- **1. Standard Flex Tips:** Slingshot's signature flex tips were introduced in 2017 and are available on models such as the Windsor, Solo, and Contrast. Designed to make nose and tail presses more exhilarating, flex tips are designed to move the flex point out from the belly of the board and more into the ... tips ... for a whole new feel on rails.
- **2. Singleshot Fusion Sidewalls**: We've transferred the same technology found in high durometer urethane skateboard wheels into the rail of all our boards. Our innovative manufacturing process literally infuses the rail into the board cores in one single shot, producing unrivaled dampening and durability.
- **3. Ballistic Base:** With .7mm's of bulletproof protection between your board and the surfaces you're sliding across, our park base has been hammered on by the most abusive park riders for years Earning the ultimate seal of approval and certified "Ballistic".
- **4. Atomic Wood Core:** Vertically laminated wood core construction is what gives Slingshot boards their famous flavor and flex.
- **5. Carbon Bedrock Inserts:** Light, flexible and super strong, our inserts are reinforced with carbon fiber before being inlaid into the board. Reduces overall board weight, increases pull strength and allows for a more consistent flex under foot.
- **6. Edge Enhancers:** Bolt on fins give riders the bite they need for holding an edge up the wake and added stability on landings down the endless liquid tabletops. Just don't get caught trying to nosepress these bad boys through the park.
- **7. Belly Channels:** Gives an additional grip, stability and traction on the water. A tighter, more locked in feel.



2021 NATIVE 💥

Inspired by one of Slingshot's flagship models, the NATIVE is a new age crossover board to dominate both the boat and the park. The subtle flex tips of this board feature an exaggerated elliptical concave that delivers fun and floaty transitions from edge to edge. In the park it embraces round surfaces and helps riders lock in for longer presses, while offering more control and "feel". If you were ever a fan of the legacy "Recoil" and "Response" models from Slingshot, The NATIVE is what happens when you put those two in a blender and add a double shot of new age influence from team riders like Alex Graydon.

Art By: Alina Scherbakova





TECH CHART



CONTINUOUS ROCKER | SKU 121270

138cm // 144cm // 150cm

WHY YOU'LL LOVE THE NATIVE

You will love the Native if you are looking for a faster and more futuristic version of Slingshot's famous Recoil model.

Package includes: Native Board, 4-.75" X 6" (1.9 X 15.2 CM) Wake Fins

NATIVE

LENGTH (CM)		WIDTH (CM) ROCKER	
	138	44	2.8"
	144	44.5	2.8"
	150	45.3	2.9"

NATIVE FEATURES

- **1. Subtle Flex Tips**: With softer lines and transitions than Slingshot's standard Slingshot Flex Tip, this smooth taper to thinner tips disperses the flex more throughout the entire board; 60 % flex in the tips, 40 % flex through the belly.
- **2. Elliptical Concave:** Imagine this like a reverse rocker running from edge to edge at the tip and tail of the board, allowing the tip and tail to wrap around round park features and "hold" for longer. Yep, your nose and tail presses on the pipe rail just got a whole lot sweeter, and when riding on the water makes for a fun and floaty transition for heel to toe.
- **3. Singleshot Fusion Sidewalls:** We've transferred the same technology found in high durometer urethane skateboard wheels into the rail of all our boards. Our innovative manufacturing process literally infuses the rail into the board cores in one single shot, producing unrivaled dampening and durability.
- **4. Ballistic Base:** With .7mm's of bulletproof protection between your board and the surfaces you're sliding across, our park base has been hammered on by the most abusive park riders for years Earning the ultimate seal of approval and certified "Ballistic".
- **5. Atomic Wood Core:** Vertically laminated wood core construction is what gives Slingshot boards their famous flavor and flex.
- **6. Carbon Bedrock Inserts:** Light, flexible and super strong, our inserts are reinforced with carbon fiber before being inlaid into the board. Reduces overall board weight, increases pull strength and allows for a more consistent flex under foot.
- **7. Continuous Rocker Profile:** Faster board speed on the water, ride for longer with less arm fatigue, exciting, fast and fun feel.
- **8. Edge Enhancers:** Bolt on fins give riders the bite they need for holding an edge up the wake and added stability on landings down the endless liquid tabletops. Just don't get caught trying to nosepress these bad boys through the park.



2021 SUPER GROM 🟂

The most important technique to master at a young age in wakeboarding is EDGE CONTROL. The Super Grom comes with minimal features other than 4.75 inch bolt on fins that help young riders gain control of their edges, and learn to use them properly from the start. The soft flex of the super grom makes it a blast for lightweight riders on the water, and of course on the rails and wake. The Super Grom is the board you buy once and get right from the start, allowing kids to progress all the way to advanced riding levels without having to upgrade their board along the way.

Art By: Wesley Mark Jacobsen







TECH CHART

SUPER GROM



CONTINUOUS ROCKER | SKU 121287

125cm // 130cm // 135cm

WHY YOU'LL LOVE THE SUPERGROM

The Super Grom is a high performance all terrain board for the youth that encourages proper riding techniques and lasts from the start all the way to pro levels.

Package includes: Supergrom Board, 4-.75" X 6" (1.9 X 15.2 CM) Wake Fins

SUPERGROM

LENGTH (CM)		WIDTH (CM)	ROCKER (IN)
	125	38.1	1.8"
	130	39.6	2"
	135	41.1	2.5"

SUPER GROM FEATURES

- **1. Soft Flex for Lightweight Riders**: The soft flex pattern makes it easy for riders to feel the excitement of flex without putting a ton of effort into their presses. Simply put, you can nosepress and tailpress like a king, and take advantage of a fun new feeling in the park this flex is most suitable for riders who focus heavily on rails.
- **2. Singleshot Fusion Sidewalls**: We've transferred the same technology found in high durometer urethane skateboard wheels into the rail of all our boards. Our innovative manufacturing process literally infuses the rail into the board cores in one single shot, producing unrivaled dampening and durability.
- **3. Ballistic Base:** With .7mm's of bulletproof protection between your board and the surfaces you're sliding across, our park base has been hammered on by the most abusive park riders for years Earning the ultimate seal of approval and certified "Ballistic".
- **4. Atomic Wood Core:** Vertically laminated wood core construction is what gives Slingshot boards their famous flavor and flex.
- **5. Carbon Bedrock Inserts:** Light, flexible and super strong, our inserts are reinforced with carbon fiber before being inlaid into the board. Reduces overall board weight, increases pull strength and allows for a more consistent flex under foot
- **6. Continuous Rocker Profile:** Faster board speed on the water, ride for longer with less arm fatigue, exciting, fast and fun feel.
- **7. Edge Enhancers:** Bolt on fins give riders the bite they need for holding an edge up the wake and added stability on landings down the endless liquid tabletops. Just don't get caught trying to nosepress these bad boys through the park.



2021 PILL -

For hardcore boat riders, the Pill features some of our most impressive channel technology in the line-up. NACA tech channels are cut on a constant curve, smoothing out the flow of water across the bottom of the board when on edge. This equates to more grip when you need it most (edging into the wake) without having to sacrifice speed. The Pill boosts off the wake thanks to stiff flex which triggers an immediate reaction for a "snappier" and livelier feel. Strap into the Pill and be prepared for blastoff!

Art By: Asti Faivre





PILL -

3 STAGE ROCKER | SKU 121286

138cm // 142cm // 146cm

WHY YOU'LL LOVE THE PILL

Built exclusively for riding boat, the Pill redefines the term "pop" when it comes to hitting the wake. The extra boost you've been searching for has arrived.

Package includes: Pill Board, 4-.75" X 6" (1.9 X 15.2 CM) Wake Fins

PILL

LENGTH (CM)		WIDTH (CM)	ROCKER (IN)
	138	44.2	2.7"
	142	43.2	2.9"
	146	44	3"

TECH CHART

PILL FEATURES

1. Naca Tech Channels

Cut on a constant curve, naca tech channels smoothly re-direct the flow of water down along the channels to increase traction without sacrificing speed.

2. Rigid Flex

Stiffest flex pattern in the line, very immediate reaction, responds the fastest, snaps back delivering the most immediate pop, holds shape better on bigger landings.

3. Singleshot Fusion Sidewalls

We've transferred the same technology found in high durometer urethane skateboard wheels into the rail of all our boards. Our innovative manufacturing process literally infuses the rail into the board cores in one single shot, producing unrivaled dampening and durability.

4. Atomic Wood Core

Vertically laminated wood core construction is what gives Slingshot boards their famous flavor and flex.

5. 3-Stage Rocker Profile

Slower board speed on the water, bigger pop off the wake. Ideal for hard hitting boat riding.

6. Edge Enhancers

Bolt on fins give riders the bite they need for holding an edge up the wake and added stability on landings down the endless liquid tabletops. Just don't get caught trying to nosepress these bad boys through the park.



NEW

2021 BOSS HOSS

The BOSS HOSS is built for all those surfers out there who have "tried everything and just can't seem to let go of the rope!" At 5'6' long and 26" wide, it's a whole new breed of wakesurf board that simply won't quit. This board has the most surface area of ANY board on the market, it surfs on the smallest of waves, provides unmatched stability (due to its size), and yes, as you may have guessed, is the perfect board for your uncle Randy who broke the rope last summer on his deepwater start. The BOSS HOSS will also allow you to surf farther back on the wave than any other wakesurfer on the market and has plenty of deck-space/grip pad for a friend or furry companion to join you.





BOSS HOSS

5'6" | SKU 121239056

WHY YOU'LL LOVE THE BOSS HOSS

With more surface area than any other wakesurf board available, the Boss Hoss is your absolute best chance at surfing WITHOUT the rope - on virtually ANY size wave. If the Hoss can't do it, it simply isn't possible.

Package includes: Boss Hoss Board, (3) G10 bolt-on fins

TECH CHART

BOSS HOSS TECH

LENGTH (FT)	WIDTH (IN)	THICKNESS (IN
5'6"	26"	17/10"

NEW

BOSS HOSS FEATURES

- **1. Large Surface Area:** The largest surface area of any wakesurf board on the market promises success for all sizes of riders on all sizes of waves, all the way down to center console ski boats.
- **2. Customizable Fin Configurations**: The G10 Tri-fin setup can be run in a thruster, twin, or single fin configuration based on rider preferences.
- **3. Full EVA Deck Pad:** Smooth to the touch and GRIPPY WHEN WET, our new EVA deck-pads are not too soft and not too firm. Just the way we like it.
- **4. Fast Rocker Lines:** The key to success when surfing small waves and being able to let go of the rope behind the boat.
- **5. Mild Nose Rocker:** Just enough to keep you from pearling (nose diving) but not enough to slow down the board speed. The happy medium.




NEW

2021 GREMLIN

We've taken everything we've known and loved about surf style boards and mashed it all up into one. The 2021 GREMLIN is a bottom turning, lip smashing, air popping party animal with a name that suits it. Built in our premium XR construction, this board is feather-light for that super responsive feel you crave - built for premium waves. The GREMLIN was built to shred as a twin fin, but with an optional NEW "cheater" fin in the back center for those who crave a little more grip. We've surfed a lot of boat waves over the years, and there's something about this progressive new shape combined with growing wave heights that has us asking for "just one more" every time we hit the lake.

*The XR option features an inlaid carbon weave that gives the board a bit more stiffness and strength plus a lot more dockside appeal.





TECH CHART

GREMLIN

4'6" // 4'10" | SKU 121236046

WHY YOU'LL LOVE THE GREMLIN

The Gremlin is like the "Greatest Hits" of every surf style board we've ever built, performing its best on proper wakesurf boats & waves.

Package includes: Gremlin board, 2 X 3.9" FCSII fins, Slingshot 2" cheater center fin

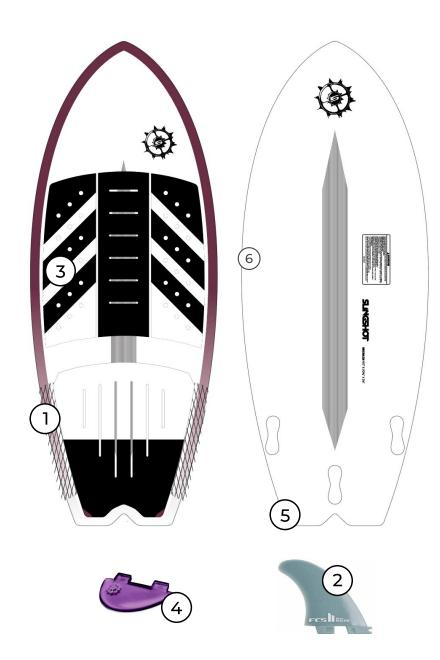
GREMLIN TECH

LENGTH (FT)	WIDTH (IN)	THICKNESS (IN)	VOLUME (L
4'6"	20.8"	1 ½"	20.91
4'10"	21"	1 2/5"	24.26

NEW

GREMLIN FEATURES

- **1. Carbon Matrix Overlay for Strength and Style:** Gives the board increased torsional strength and adds the bling it needs to stand out from the rest.
- **2. Customizable Fin Configurations**: Ride it as a ripping twin with the supplied FCS II fins, are add a little extra directional stability with the Slingshot "cheater" center fin. The choice is yours.
- **3. EVA Deck Pad:** Smooth to the touch and GRIPPY WHEN WET, our new EVA deck-pads are not too soft and not too firm. Just the way we like it.
- **4. Slingshot "Cheater" center fin:** This new breed of surf fin is ideal for surfers seeking a little extra directional stability without sacrificing the freedom required to break loose for both airs and spins.
- **5. Quad Step Down Tail Channels:** This all new channel design helps create more leverage when attacking the lip of the wave without sacrificing board speed.



NEW

2021 MOTHERSHIP

Every true surfer needs a longboard in their quiver - which is why we built the MOTHERSHIP. This single fin sled is built for kicking back and focusing on smooth, fluid turns from rail to rail. With a pin tail and surplus of deck space in the front, consider it an open invitation to explore the front half of the board and even wrap a couple of toes around the nose! The added surface area of the MOTHERSHIP makes dropping deep into the back of the wave a breeze, giving you more space to express yourself in classic longboard fashion! If you've never surfed a single fin, prepare for a whole new outlook on the beauty of surfing's simplest maneuvers.





TECH CHART

MOTHERSHIP

5'2" // 5'6" | SKU 121237052

WHY YOU'LL LOVE THE MOTHERSHIP

Let the challenge to hang 5 begin! The Mothership makes the simple things more enjoyable and automatically grants you additional style points. Kick back, relax, and enjoy your smoothest turns to date!

Package includes: Mothership Board, 6" (15.24 CM) longboard fin

MOTHERSHIP TECH

LENGTH (FT)	WIDTH (IN)	THICKNESS (IN)	VOLUME (L
5'2"	20.5"	2 1/5"	30.1
5'6"	21"	2 3/10"	35

NEW

MOTHERSHIP FEATURES

- **1. Full EVA Deck Pad:** Smooth to the touch and GRIPPY WHEN WET, this tip-to-tail EVA deck-pad is not too soft and not too firm. Just the way we like it.
- **2. Slingshot 6" Longboard Center Fin:** this 6 inch longboard fin can be slid forward for a looser feel or all the way back for more delayed turns and that classic longboard nostalgia.
- **3. Dual Step Down Tail Channels:** This all new channel design helps create more leverage when attacking the lip of the wave without sacrificing board speed.
- **4. Larger Surface Area:** Bigger surface areas help support more weight and surf smaller waves. Increasing your surface area increases your support on the surface of the water and prevents sinking, the key to success for larger surfers or surfing smaller waves!
- **5. Mild Nose Rocker:** Just enough to keep you from pearling (nose diving) but not enough to slow down the board speed. The happy medium.
- **6. Fast Rocker Lines:** The key to success when surfing small waves and being able to let go of the rope behind the boat.
- **7. Pin Tail Design:** Traditional surfboard tail shape, easy to turn tight and carve aggressively on the wave, perfect for expert level carving on the face of the wave.



2021 COASTER

With so much success surrounding the model in its first two seasons, we've expanded the size range of the COASTER for 2021 to include a 4'4" and 4'8". The mission with the COASTER from day 1 was to do just that - COAST. Anywhere, any time, any boat. Thanks to it's skim-inspired design with a flat rocker line, the smaller sizes are extremely nimble for skim based maneuvers and larger styles make surfing smaller sized waves a breeze.

*The XR option features an inlaid carbon weave that gives the board a bit more stiffness and strength plus a lot more dockside appeal.





COASTER

4'4" // 4'8" // 5'0" // 5'3" | SKU 121238

WHY YOU'LL LOVE THE COASTER

The faster rocker lines of this skim style design are a blast on all sized waves. With the smaller sizes excelling on skate based maneuvers and larger sizes refusing to quit on smaller waves.

Package includes: Coaster Board, 3 X 2" (5.08 CM) G10 Tri-fin Set-up

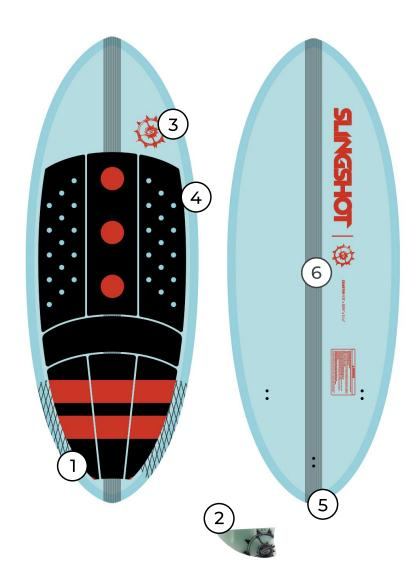
COASTER TECH

LENGTH (FT)		WIDTH (IN)	VOLUME (L)
	4'4"	20.5"	11.73
	4'8"	20.7"	12.86
	5'0"	21.1"	14.44
	5'3"	21.3"	14.75

TECH CHART

COASTER FEATURES

- **1. Carbon Matrix Overlay for Strength and Style**: Lengthwise carbon stringers, top and bottom, provide strength and stiffness, carbon rails along the tail help prevent cracking, heel dents and damage from hard landings.
- **2. Customizable Fin Configuration:** The G10 Tri-fin setup can be run in a thruster, twin, or single fin configuration based on rider preferences.
- **3. Mild Nose Rocker:** Just enough to keep you from pearling (nose diving) but not enough to slow down the board speed. The happy medium.
- **4. Fast Rocker Lines:** The key to success when surfing small waves and being able to let go of the rope behind the boat.
- **5. Pin Tail Design:** Traditional surfboard tail shape, easy to turn tight and carve aggressively on the wave, perfect for expert level carving on the face of the wave.
- **6. Double Concave Hull:** The double concave hull helps create traction without sacrificing speed, and also helps the board rock effortlessly from rail to rail.



HOVER GLIDE WAKE V3 FOIL PACKAGE

The Hover Glide Wake V3 Foil Package is the ultimate package for learning to foil. The package pairs our WF-2 board which has a fully wrapped EVA deck and Slingshot's award winning Hover Glide FWAKE hydrofoil equipped with a Gamma 68cm front wing and 61cm mast. A front half strap is also included and will make connecting to the board for deepwater starts simple and easy! The WF-2 quickly takes riders from wakesurfing, to "wakesurfing 2.0" in a matter of a few short sessions. Unlock your surfing potential 2-3 waves back and turn any body of water into a sheet of glass - That's the power of the Hover Glide Foil Wake V3 package, brought to you by the #1 producer of hydrofoils worldwide!





HOVER GLIDE WAKE V3 FOIL PACKAGE

4'10" BOARD // 61CM FOIL MAST | SKU 120236025

WHY YOU'LL LOVE THE HOVER GLIDE WAKE V3 FOIL PACKAGE

The easiest and safest way to get up and foiling behind the boat. It also doubles as a wakesurf board with the foil removed, one size fits all, easy to get up like a traditional wakesurf board, Full Soft EVA top deck increases durability, and comfort for everyone and everything around it.

Package includes: WF-2 Board, Half Strap, Track Mounting Hardware,
Hover Glide Fwake Hydrofoil with Gamma 68cm Front Wing and 42cm Rear Wing,
Pedestal, Standard Fuselage, Shim, Foil Carrying Case, Neoprene Wing Covers

TECH CHART

HOVER GLIDE FOIL WAKE V3 PACKAGE TECH

(BOARD)

LENGTH (FT)	WIDTH (IN)	THICKNESS (IN)	VOLUME (L)	BOARD (LBS)
4'10"	20"	1 3/8"	18.9	7.75

(FOIL)

MAST (CM)	FUSELAGE (MM)	FRONT WING (CM)	REAR WING (CM)	BASE
61 CM	610	GAMMA 68	STABILIZER 42	PEDESTAL

HOVER GLIDE WAKE V3 FOIL PACKAGE FEATURES

- **1. FCS II Fin Boxes (Fins Sold Seperately)**: Trusted by the world's best surfers, fcs II fin boxes allow riders to add fins to the board in a matter of seconds to switch from Foiling to traditional wakesurfing in a matter of seconds (foil detached)
- **2. Full EVA Deck Pad**: From rail to rail and tip to tail, the full EVA deck-pad gives riders endless stance opportunities and makes the board virtually ding proof. Smooth to the touch and GRIPPY WHEN WET, it's not too soft and not too firm. Just the way we like it.
- **3. Dual Cupped Rail Channels:** help to provide stability when riding the board on the water prior to liftoff, and when wakesurfing, adds additional traction when engaging your rail into the face of the wave
- **4. Foil Mount Track For Customizing Lift Intensity:** The foil mount track allows the rider to adjust the amount of lift they receive from the foil. Slide the foil all the way back for less lift or riding at higher speeds. Slide it all the way forward for the most lift / riding at slower speeds.
- **5. Versatlie Strap Configuration:** Multiple inserts in the WF2 allow riders to customize the location of their half or full foot straps for a more secure connection or for those looking to catch some air.
- **6. Fast Rocker Line for Wakesurfing without the Foil:** The key to success when it comes to wakesurfing (foil detached)
- **7. Fits in the Board Rack:** Store your foil with ease using most all modern day wakeboard and surf racks with the foil attached.
- **8. Neoprene Wing Covers and Foil Carring Case:** Protect your wings at all times with soft, compact and easy to install neoprene wing covers.



HOVER GLIDE WAKESURF V3 FOIL PACKAGE

The Hover Glide Wakesurf V3 Foil Package has been reinvented to meet the evolving ambitions of the newfound advanced surf foiler. A shorter more compact board design combines with a longer 71cm mast to help surfers pump farther than ever before. Equipped with our ever popular Infinity 76 front wing, this combo rises off the water early and is capable of surfing 5-6 waves back behind any proper wakesurfing boat. Don't have a wakesurfing boat? Surf the 1st, 2nd, or 3rd waves of most any boat with this setup thanks to the plus sized wing and the overall efficiency of Slingshot's foil designs. In case you decide to come back down from the heavens above, the foil is also remove-able and transforms the board into a ripping twin fin wakesurfer as well ... The Hover Glide Foil Wakesurf V3 Package is the setup for those who are truly LOYAL TO THE FOIL ... From the leaders of Hydrofoiling.





HOVER GLIDE WAKESURF V3 FOIL PACKAGE

4'6" BOARD // 71CM FOIL MAST | SKU 120236026

WHY YOU'LL LOVE THE HOVER GLIDE WAKESURF V3 FOIL PACKAGE

If you're #loyaltothefoil then this is your setup! This is the ultimate foil package for surfing ALL TYPES of waves and stepping up your pump game...If your focus is wake surf foiling, pumping and exploring the area behind the boat without a rope.

Package includes: WF-1 Board, 2 FcsII Fins, Track Mounting Hardware, Hover Glide Surf Hydrofoil with Infinity 76cm Front Wing and 42cm Rear Wing Plus 71cm Mast, Pedestal, Standard Fuselage, Shim, Foil Carrying Case, Neoprene Wing Covers

TECH CHART

HOVER GLIDE FOIL WAKESURF V3 PACKAGE TECH

(BOARD)

LENGTH (FT)	WIDTH (IN)	THICKNESS (IN)	VOLUME (L)	BOARD (LBS)
4'6"	21¾"	1 5⁄8"	24.5	8.5

(FOIL)

MAST (CM)	FUSELAGE (MM)	FRONT WING (CM)	REAR WING (CM)	BASE
71 CM	610	INFINITY 76	STABILIZER 42	PEDESTAL

HOVER GLIDE WAKESURF V3 FOIL PACKAGE

- **1. FCS II Fin Boxes (Fins Included)**: Trusted by the world's best surfers, fcs II fin boxes allow riders to add fins to the board in a matter of seconds to switch from foiling to traditional wakesurfing in a matter of seconds (foil detached)
- **2. EVA Deck Pad**: Smooth to the touch and GRIPPY WHEN WET, our new EVA deck-pads are not too soft and not too firm. Just the way we like it.
- **3. Foil Mount Track for Customizing Lift Intensity:** The foil mount track allows the rider to adjust the amount of lift they receive from the foil. Slide the foil all the way back for less lift or riding at higher speeds. Slide it all the way forward for the most lift / riding at slower speeds.
- **4. Fast Rocker Line for Wakesurfing Without the Foil:** The key to success when it comes to wakesurfing (foil detached)
- **5. Classic Twin Fin:** With the foil removed, install FCS II fins and enjoy the freedom of a twin fin surf setup for ripping the endless wave!
- **6. Fits in the Board Rack:** Store your foil with ease using most all modern day wakeboard and surf racks with the foil attached.
- **7. Neoprene Wing Covers and Foil Carring Case:** Protect your wings at all times with soft, compact and easy to install neoprene wing covers.







WAKE IMPACT VEST

S // M // L // XL | SKU 121458

The Slingshot Wake Impact vest offers an extra boost of flotation and helps protect riders from the impacts of rough landings and potential collision with features and hard objects when "going ham" - best when combined with a dome protector! The front zip with single buckle is functional, comfortable, easy in and out, and holds strong in tense situations. It's fashionable and a fully functional piece of equipment designed by riders, for riders. No more covering your vest with a t-shirt- wear it loud and proud!

WHY YOU'LL LOVE THE WAKE IMPACT VEST

360 Degree drop tail skirt to combat any and all belly button slips / plumbers cracks Custom panel segmentation increases maneuverability / flexibility Front zip for easy entry

Single Waist Buckle - Simple and secure, prevents roll ups and holds steady

Package includes: Impact Vest

WARNING: This vest IS NOT approved by the U.S. Coast Guard.

2021 WAKE

SLINGSHOT | 🕸